# Short Form 36 quality of life after lay open of anal fistula

Ahmed A. Abou-Zeid, Ali El-Anwar

Department of Surgery, Faculty of Medicine, Ain Shams University, Cairo, Egypt

Correspondence to Ali El-Anwar, MD, 13 Mohamed Hussien Heikal Street. Nasr City, Cairo 11371, Egypt Tel: 01000069690; fax: 0224019879; e-mail: alianwar1973@yahoo.com

Received 04 July 2015 Accepted 16 July 2015

The Egyptian Journal of Surgery 2015, 34:281-286

### **Background**

Fistulotomy is a standard procedure in the treatment of anal fistula. Most reports on fistulotomy focus on the clinical outcome of surgery with only few studies examining the impact of fistula surgery on patient's quality of life (QOL). The aim of the present study was to examine the effect of fistulotomy on patient's QOL.

### Patients and methods

A total of 169 patients, who had lay open for perianal fistula at Ain Shams University Hospitals during the period from January 2011 to June 2013, were contacted at least 1 year after surgery, and were asked to fill up the Short Form 36 (SF36) QOL questionnaire. The patients' SF36 scores were compared with those of the US norms.

#### Results

The patients who were cured of their fistula (n = 106, 62.7%) were significantly better than the US norms in the domains of physical functioning, bodily pain, vitality and physical role limitation, whereas the US norms were significantly better in mental health (MH). The US norms were significantly better than patients who developed fistula recurrence (n = 6, 3.5%) in MH and social functioning. The US norms were significantly better than fistula patients who developed postoperative incontinence (n = 53, 31.3%) in the domains of general health perception, vitality, social functioning and MH; the difference in other domains was not significant. The US norms were significantly better than patients who developed minor postoperative symptoms other than incontinence and recurrence (n = 31, 18.3%) in general health perception and MH, whereas no significant difference was found in other domains. All groups of patients either did not show significant difference or were significantly better than the US norms in the domain of physical role limitation.

### Conclusion

The majority of patients have a good QOL after fistulotomy. Recurrence, stool incontinence and the development of other postoperative symptoms can negatively affect some domains of QOL. Solid stool incontinence has the worst effect on QOL. The least affected QOL domain is the physical role limitation.

# **Keywords:**

Anal fistula, quality of life, Short Form 36

Egyptian J Surgery 34:281-286 © 2015 The Egyptian Journal of Surgery 1110-1121

# Introduction

Anal fistula is a common disease. Fistulotomy is a standard procedure in the treatment of anal fistula that results in cure in over 90% of the patients [1,2]. Most reports on fistulotomy focus on the clinical outcome of surgery regarding the incidence of fistula recurrence and the development of postoperative anal incontinence [3-5]. The WHO defines health as a state of complete physical, mental and social well-being, and not merely the absence of disease or infirmity. This definition coincides with the definition of health related quality of life (QOL) as patients' own appraisal of their current physical and mental health (MH), social interaction and general well-being [6]. Unfortunately, only few studies have examined the impact of fistula surgery on patient's QOL [7-9]. The aim of the present study was to examine the effect of fistulotomy on patient's QOL.

# Patients and methods

The present study included 178 patients who had lay open for perianal fistula at Ain Shams University Hospitals during the period from January 2011 to June 2013. The patients with anal fistula of noncryptogenic origin (n = 13) and those who had other types of surgery (n = 23) were excluded from the study. All the patients were contacted by mail and/or telephone calls at least 1 year after the fistula surgery, and were asked to fill up the Short Form 36 (SF36) QOL questionnaire that measures the physical and mental function in eight separate health quality dimensions including physical functioning (PF), role physical (RP), bodily pain (BP),

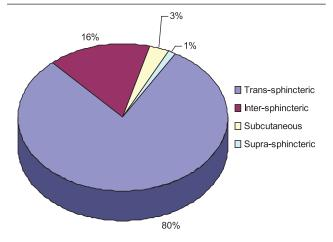
This is an open access article distributed under the terms of the Creative Commons Attribution-NonCommercial-ShareAlike 3.0 License, which allows others to remix, tweak, and build upon the work non-commercially, as long as the author is credited and the new creations are licensed under the identical terms.

DOI: 10.4103/1110-1121.167392

social functioning (SF), vitality (VT), general health (GH), role emotional (RE) and MH. The ceiling of each scale distribution is a score of 100 except the VT and MH (96-100). According to the SF36 manual the bottom of each scale distribution is 0–25, 0, 0–22, 0-25, 0-15, 0-25, 0-25, 0-36 for PF, RP, BP, GH, VT, SF, RE and MH, respectively. Each scale score is considered to be excellent when it is 100, very good when it is 84-99, good when it is 61-83, fair when it is 25-60 and poor when it is 0-24. Nine patients did not respond and this left us with 169 patients (156 males, mean age 38.4 years, age range 16-69 years), who were the participants of the present study. The patients' SF36 scores were compared with those of the US norms (Table 1).

The analysis of data was performed by IBM computer using SPSS (version 20 for Windows; SPSS Inc., IBM, Armonk, New York, USA) package. The qualitative data were presented as number and percentages, whereas the quantitative data were presented as mean and SDs. The comparison between two groups with quantitative data and parametric distribution were done by using independent samples

Figure 1



Types of perianal fistula.

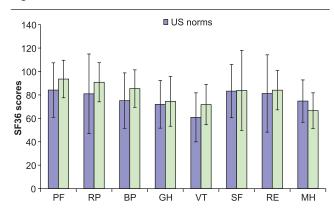
t-test. The confidence interval was set to 95% and the margin of error accepted was set to 5%. Therefore, the P-value was considered significant at the level of less than 0.05.

### Results

This study included 169 patients with perianal fistula (13 female and 156 males), with a mean age of 38.4 years (range 16-69 years). The pathological types of fistula in the present study are shown in Table 2 and Fig. 1. A total of 104 patients had primary fistula and 65 patients had recurrent fistula.

A total of 106 (62.7%) patients were cured of their fistula without developing any postoperative symptom or complications. Patients who were cured of their fistulas were significantly better than the US norms in the domains of PF, BP, VT and RP limitation, whereas the US norms were significantly better in MH (Table 3 and Fig. 2). The subgroup of patients who were cured of recurrent fistula were significantly better than the US norms in PF, RP

Figure 2



Short Form 36 (SF36) scores of perianal fistula patients who were cured of their disease compared with US norms. BP, bodily pain; GH. general health; MH, mental health; PF, physical functioning; RE, role emotional; RP, role physical; SF, social functioning; VT, vitality.

Table 1 Norms for the general US population, total sample

	PF	RP	BP	GH	VT	SF	RE	MH
Mean	84.15	80.96	75.15	71.95	60.86	83.28	81.26	74.74
25th percentile	70.00	50.00	61.00	57.00	45.00	75.00	66.67	64.00
50th percentile	90.00	100.00	74.00	72.00	65.00	100.00	100.00	80.00
75th percentile	100.00	100.00	100.00	85.00	75.00	100.00	100.00	88.00
SD	23.28	34.00	23.69	20.34	20.96	22.69	33.04	18.08
Range	0-100	0-100	0-100	5-100	0-100	0-100	0-100	0-100
% ceiling	38.79	79.85	31.85	7.40	1.50	52.32	71.01	3.91
% floor	0.84	10.33	0.58	0.00	0.52	0.64	9.61	0.00

Statistics for each Short Form 36 in the general US population. These includes the mean, median, 25th percentile, 75th percentile, SD, observed range of scores, and the percentage score at the ceiling (highest possible score) and at the floor (the lowest possible score) for each Short Form 36 scale. These descriptive statistics are first presented for the total sample; BP, bodily pain; GH, general health; MH, mental health; PF, physical functioning; RE, role emotional; RP, role physical; SF, social functioning; VT, vitality.

limitation, RE and BP, whereas the US norms scores were significantly better in this subgroup in MH and SF (Table 4 and Fig. 3).

Overall, 63 (37.2%) patients developed postoperative symptoms or complications (recurrence, n = 6; incontinence, n = 53; other minor complaints, n =31). An overlap of postoperative symptoms occurred in 27 patients. The US norms were significantly better than patients who developed fistula recurrence in MH and SF, whereas those patients were significantly better than the US norms in RP limitation. The difference in other domains was not significant (Table 5 and Fig. 4).

A total of 53 (31.3%) patients developed different degrees of fecal incontinence (incontinence to solid stools, n = 4; incontinence to soft stools, n = 21; and incontinence to flatus, n = 28). The US norms were significantly better than fistula patients who developed postoperative incontinence in the domains of GH perception, VT, SF and MH; the difference in other domains was not significant (Table 6 and Fig. 5). The number of domains in which the US norms showed better results increased as the degree of incontinence worsened (Table 7).

A total of 31 (18.3%) patients developed minor postoperative symptoms other than incontinence and recurrence (pruritus, n = 3; mucus discharge, n = 17; avoiding certain types of food, n = 3; affection of sexual life, n = 2; nonspecific pain, n = 6). In those patients, scores of the US norms were significantly better in GH perception and MH, whereas no significant difference was found in other domains (Table 8 and Fig. 6).

## **Discussion**

The success of any surgery should be judged by how much it enhances the patient's QOL and not by the mere cure of the original disease. This statement is especially true in the treatment of perianal fistula because successful surgery is associated, not infrequently, with unpleasant postoperative symptoms that can significantly limit the patient's activities and affect his lifestyle. Unfortunately, reports on the effect of perianal fistula and its treatment on the QOL are sparse in the medical literature[7,9,10]. Some studies used simple questionnaires and found that patients' dissatisfaction after surgical treatment of perianal fistula was associated with fistula recurrence or incontinence [8,11]. In the present study, we used the SF36, a commonly used generic instrument, to assess the QOL after fistulotomy in patients with perianal fistula [12,13].

Table 2 Demographic data and types of fistula included

$38.4 \pm 8.15$
16–69
156 (92.3)
13 (7.69)
138 (81.66)
24 (14.2)
5 (2.96)
2 (1.18)

Table 3 Short Form 36 scores of perianal fistula patients who were cured of their disease compared with US norms

Scales	US norms		Egyptians		T	Р	Significance
	Mean	SD	Mean	SD			
PF	84.15	23.28	93.59	16.01	2.5	<0.05	S
RP	80.96	34.00	90.82	16.71	3.4	< 0.05	S
BP	75.15	23.69	85.42	16.03	2.7	< 0.05	S
GH	71.95	20.34	74.49	21.24	1.7	>0.05	NS
VT	60.86	20.96	71.77	17.18	3	< 0.05	S
SF	83.28	22.69	83.86	34.11	0.6	>0.05	NS
RE	81.26	33.04	84.04	16.79	1.4	>0.05	NS
МН	74.74	18.08	66.57	15.25	2.7	<0.05	S

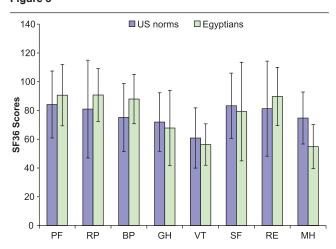
BP, bodily pain; GH, general health; MH, mental health; PF, physical functioning; RE, role emotional; RP, role physical; S, significant; SF, social functioning; VT, vitality.

Table 4 Short Form 36 scores of recurrent perianal fistula patients who were cured of their disease compared with US norms

Scales	US r	norms	Egyptians		T P		Significance
	Mean	SD	Mean	SD			
PF	84.15	23.28	90.64	21.29	2.8	< 0.05	S
RP	80.96	34.00	90.76	18.38	3.3	< 0.05	S
BP	75.15	23.69	87.96	17.17	4.9	< 0.01	HS
GH	71.95	20.34	67.81	26.23	1.4	>0.05	NS
VT	60.86	20.96	56.30	14.43	1.1	>0.05	NS
SF	83.28	22.69	79.23	34.29	4.2	< 0.05	S
RE	81.26	33.04	89.74	20.23	2.5	< 0.05	S
МН	74.74	18.08	54.89	15.37	5.2	<0.01	HS

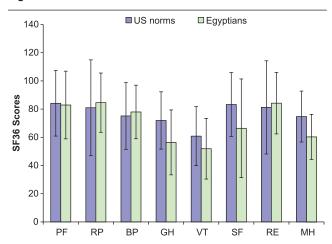
BP, bodily pain; GH, general health; HS, highly significant; MH, mental health; PF, physical functioning; RE, role emotional; RP, role physical; S, significant; SF, social functioning; VT, vitality.

In the present study, 106 (62.7%) patients were cured of their fistula without developing postoperative symptoms or complications. Those patients were significantly better than the US norms in the domains of PF, BP, VT and RP limitation. This reflects the patients' satisfaction with the result of the surgery, the disappearance of the chronic pain of the original disease, the sense of being healthy and the ability to work and earn money. The MH score was exceptionally lower in those patients than the US norms. A good MH score in SF36 means that the patient feels peaceful, happy and calm all of the time. A low score might thus reflect



Short Form 36 (SF36) scores of recurrent perianal fistula patients who were cured of their disease compared with US norms. BP, bodily pain; GH, general health; MH, mental health; PF, physical functioning; RE, role emotional; RP, role physical; SF, social functioning; VT, vitality.

Figure 5

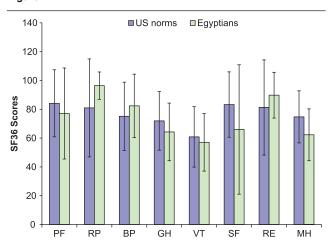


Short Form 36 (SF36) scores of perianal fistula patients who developed postoperative incontinence compared with US norms. BP, bodily pain; GH, general health; MH, mental health; PF, physical functioning; RE, role emotional; RP, role physical; SF, social functioning; VT, vitality.

the busy and crowded lifestyle in a big city like Cairo. Supporting this hypothesis is the finding that the MH score was similarly low in all other studied groups of patients. Additional explanation for the low MH score in the present study is the fear of recurrence, in those who were cured, and the worries and depression, in those who developed postoperative symptoms or complications.

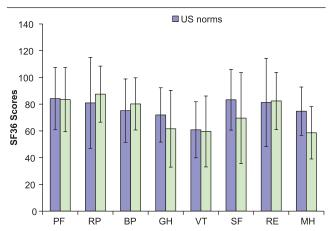
Patients who developed postoperative recurrence or incontinence and those who were cured from recurrent fistulas had significantly worse SF scores than the US norms. A good SF score in SF36 means that the patient performs normal social activities without interference because of physical or emotional problems, which

Figure 4



Short Form 36 (SF36) scores of perianal fistula patients who developed postoperative recurrence compared with US norms. BP, bodily pain; GH, general health; MH, mental health; PF, physical functioning; RE, role emotional; RP, role physical; SF, social functioning; VT, vitality.

Figure 6



Fistula patients who showed other symptoms after treatment when compared with the US norms. BP, bodily pain; GH, general health; MH, mental health; PF, physical functioning; RE, role emotional; RP, role physical; SF, social functioning; VT, vitality.

Table 5 Short Form 36 scores of perianal fistula patients who developed postoperative recurrence compared with US norms

Scales	US r	orms	Egyp	otians	T	P	Significance	
	Mean	SD	Mean	SD				
PF	84.15	23.28	77.1	31.6	1.1	>0.05	NS	
RP	80.96	34.00	96.4	9.5	3.5	< 0.05	S	
BP	75.15	23.69	82.4	22	1.3	>0.05	NS	
GH	71.95	20.34	64.3	20	1.2	>0.05	NS	
VT	60.86	20.96	57.1	20	1.1	>0.05	NS	
SF	83.28	22.69	66	44.9	3.1	< 0.05	S	
RE	81.26	33.04	89.8	15.9	1.3	>0.05	NS	
МН	74.74	18.08	62.3	18	3.3	< 0.05	S	

BP, bodily pain; GH, general health; MH, mental health;

 $PF, \ physical \ functioning; \ RE, \ role \ emotional; \ RP, \ role \ physical;$ 

S, significant; SF, social functioning; VT, vitality.

Table 6 Short Form 36 scores of perianal fistula patients who developed postoperative incontinence compared with US norms

Scales	US n	orms	Egyptians		Т	Р	Significance
	Mean	SD	Mean	SD			
PF	84.15	23.28	82.9	24	0.6	>0.05	NS
RP	80.96	34.00	84.6	21	1.16	>0.05	NS
BP	75.15	23.69	78	19	0.9	>0.05	NS
GH	71.95	20.34	56.4	23	2.9	< 0.05	S
VT	60.86	20.96	51.9	21.5	2.2	< 0.05	S
SF	83.28	22.69	66.4	35	3.3	< 0.05	S
RE	81.26	33.04	84.2	21.8	1.1	>0.05	NS
MH	74.74	18.08	60.3	16	3.6	< 0.05	S

BP, bodily pain; GH, general health; MH, mental health; PF, physical functioning; RE, role emotional; RP, role physical; S, significant; SF, social functioning; VT, vitality.

Table 7 The number of domains in which US norms showed better results increased as the degree of incontinence worsened

Scales	Flatus ( <i>n</i> = 53)	Soft stool ( $n = 21$ )	) Solid (n = 4)
PF	Patients better	NS	US norms better
RP	Patients better	NS	NS
BP	NS	NS	US norms better
GH	Patients better	US norms better	US norms better
VT	Patients better	NS	NS
SF	NS	US norms better	US norms better
RE	Patients better	NS	US norms better
МН	US norms better	US norms better	US norms better

BP, bodily pain; GH, general health; MH, mental health;

PF, physical functioning; RE, role emotional; RP, role physical;

SF, social functioning; VT, vitality.

Table 8 Fistula patients who showed other symptoms after treatment when compared with the US norms

Scales	US n	orms	Egyptians		T	Р	Significance
	Mean	SD	Mean	SD			
PF	84.15	23.28	83.4	24	0.13	>0.05	NS
RP	80.96	34.00	87.5	21	1.7	>0.05	NS
BP	75.15	23.69	80.2	19.5	1.5	>0.05	NS
GH	71.95	20.34	61.6	28.7	2	< 0.05	S
VT	60.86	20.96	59.6	26.5	0.6	>0.05	NS
SF	83.28	22.69	69.6	34	1.2	>0.05	NS
RE	81.26	33.04	82.4	21.4	0.61	>0.05	NS
MH	74.74	18.08	58.6	19.6	4.2	< 0.05	S

BP, bodily pain; GH, general health; MH, mental health; PF, physical functioning; RE, role emotional; RP, role physical; S, significant; SF, social functioning; VT, vitality.

obviously is not the case in incontinent patients and in patients with fistula recurrence. A bad SF score in patients who were cured of recurrent fistula can only be explained on the assumption that those patients were more liable to develop incontinence and other annoying postoperative symptoms.

Besides the regular social activities, an important religious and social activity in the Egyptian community is going to the mosque to perform prayers five times a day, after which people meet and talk, participate in social activities and exercise. Mosque prayers require cleanliness, fitness and the absence of pain, all of which are missing in incontinent patients and those who develop fistula recurrence, thus aggravating their social isolation.

In addition to the low SF and MH scores, patients who had postoperative incontinence had impaired GH and VT. This means that those patients evaluate their personal health as poor and believe it is likely to get worse and that they feel tired and worn out all of the time. This reflects the severe depression those patients have because of their disability. Similar to incontinent patients, patients who developed postoperative symptoms other than recurrence and incontinence (n = 31, 18.3%) showed lower scores than the US norms in GH, whereas other domains did not differ significantly from the US norms. Obviously, a patient with chronic symptom will evaluate his GH as poor.

It is to be noted that the poor SF36 scores represented the incontinent group of patients as a whole. If we analyze those patients more critically, we can find that the majority of the incontinent patients (n = 28, 16.5%) were incontinent to flatus. Those patients performed exactly like patients who were cured without developing postoperative symptoms or complications, where they were significantly better than the US norms in almost all domains. The patients who were incontinent to solid stools (n = 4, 2.3%) had the worse QOL scores with the US norms significantly better in almost all domains. Patients incontinent to liquids (n = 21, 12.4%) resided in between the two previous incontinent groups.

Despite the low scores in MH and SF scores, the RP limitation did not differ significantly from the US norms in incontinent patients and in patients who developed postoperative symptoms and it was significantly better than the US norms in patients who developed postoperative recurrence. This can be explained by the fact that despite their disability, those patients had to work hard to continue earning their living and not to lose their jobs.

## Conclusion

The majority of patients have good QOL after fistulotomy, including patients who develop minor postoperative flatus incontinence. Recurrence, stool incontinence and the development of other postoperative symptoms can negatively affect some domains of QOL. Solid stool incontinence has the worst effect on QOL. The least affected QOL domain is the RP limitation.

# Financial support and sponsorship Nil.

#### Conflicts of interest

There are no conflicts of interest.

### References

- 1 Tozer P, Sala S, Cianci V, Kalmar K, Atkin GK, Rahbour G, et al. Fistulotomy in the tertiary setting can achieve high rates of fistula cure with an acceptable risk of deterioration in continence. J Gastrointest Surg 2013: 17:1960-1965
- 2 Hall JF, Bordeianou L, Hyman N, Read T, Bartus C, Schoetz D, Marcello PW. Outcomes after operations for anal fistula: results of a prospective, multicenter, regional study. Dis Colon Rectum 2014; 57:1304-1308.
- 3 Garcia-Aguilar J, Belmonte C, Wong WD, Goldberg SM, Madoff RD. Anal fistula surgery. Factors associated with recurrence and incontinence. Dis Colon Rectum 1996; 39:723-729.
- 4 Jain BK, Vaibhaw K, Garg PK, Gupta S, Mohanty D. Comparison of fistulectomy and fistulotomy with marsupialization in the management of a simple anal fistula: a randomized, controlled pilot trial. J Korean Soc Coloproctol 2012; 28:78-82.

- 5 Göttgens KW. Janssen PT. Heemskerk J. van Dielen FM. Konsten JL. Lettinga T, et al. Long-term outcome of low perianal fistulas treated by fistulotomy: a multicenter study. Int J Colorectal Dis 2015; 30:213-219.
- 6 Langenhoff BS, Krabbe PF, Wobbes T, Ruers TJ. Quality of life as an outcome measure in surgical oncology. Br J Surg 2001; 88:643-652.
- Mylonakis E, Katsios C, Godevenos D, Nousias B, Kappas AM. Quality of life of patients after surgical treatment of anal fistula; the role of anal manometry. Colorectal Dis 2001; 3:417-421.
- 8 Cavanaugh M, Hyman N, Osler T. Fecal incontinence severity index after fistulotomy: a predictor of quality of life. Dis Colon Rectum 2002; 45:
- 9 Grucela A, Gurland B, Kiran RP. Functional outcomes and quality of life after anorectal surgery. Am Surg 2012; 78:952-956.
- 10 Sailer M, Bussen D, Debus ES, Fuchs KH, Thiede A. Quality of life in patients with benign anorectal disorders. Br J Surg 1998; 85:1716-1719.
- 11 García-Aguilar J, Davey CS, Le CT, Lowry AC, Rothenberger DA. Patient satisfaction after surgical treatment for fistula-in-ano. Dis Colon Rectum 2000: 43:1206-1212.
- 12 Jenkinson C, Coulter A, Wright L. Short form 36 (SF36) health survey questionnaire: normative data for adults of working age. BMJ 1993;
- 13 Bensoussan A, Chang SW, Menzies RG, Talley NJ. Application of the general health status questionnaire SF36 to patients with gastrointestinal dvsfunction: initial validation and validation as a measure of change. Aust N Z J Public Health 2001; 25:71-77.